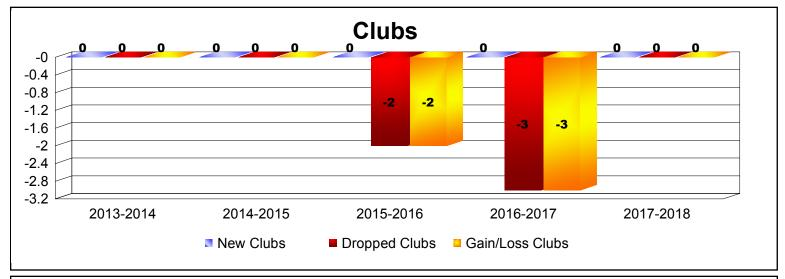
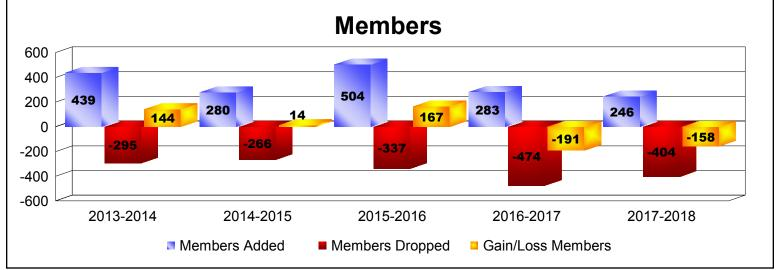
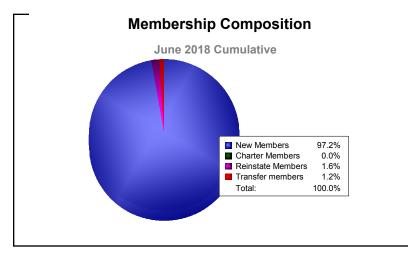
District 336 D

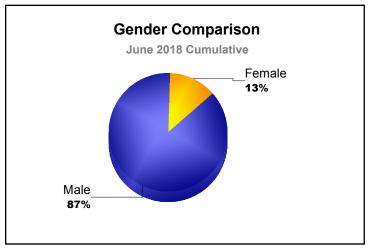
As of June 2018 Cumulative

Year	New Clubs	Dropped Clubs	Gain/ Loss Clubs	New Members	Charter Members	Reinstate Members	Transfer Members	Total Member Added	Total Members Dropped	Gain/ Loss Members
2013-2014	0	0	0	430	0	3	6	439	-295	144
2014-2015	0	0	0	269	0	4	7	280	-266	14
2015-2016	0	-2	-2	496	0	1	7	504	-337	167
2016-2017	0	-3	-3	271	0	1	11	283	-474	-191
2017-2018	0	0	0	239	0	4	3	246	-404	-158
Average	0	-1	-1	341	0	3	7	350	-355	-5









MBR0065 Page 1 of 1 8/27/2018 9:23:50AM